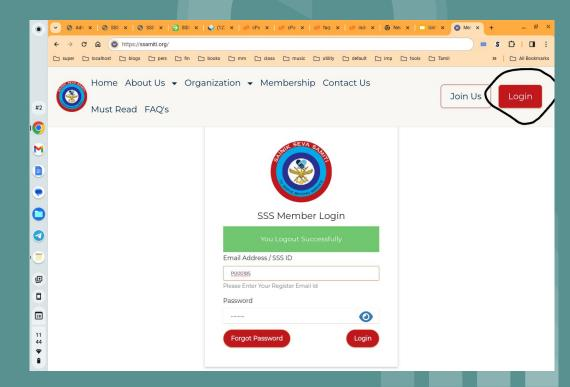
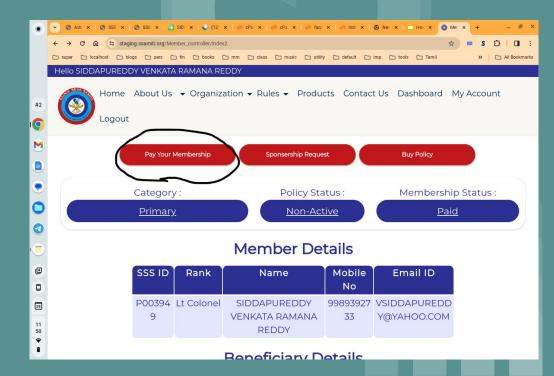
How to pay membership subscription - 2024

Step 1 - go to ssamiti.org and click login

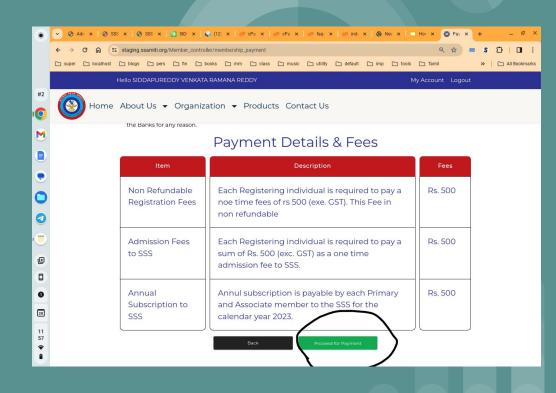


Step 2 - Click the button 'Pay Your Membership'



Step 2 - check payment details

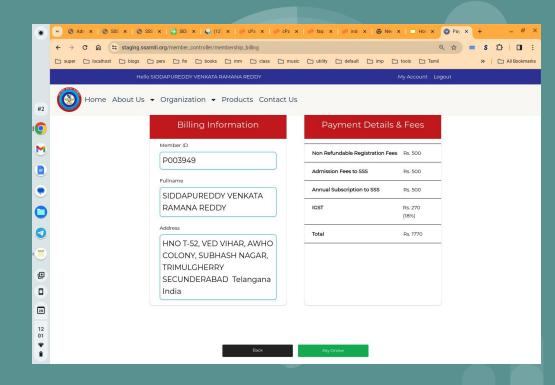
- 1. You will see the payment details.
- 2. Rs 1500/- plus gst Rs 270/- if you are a new member.
- 3. Rs 500/- plus Rs 90/- gst if you are an existing member.



Click on 'proceed for payment' to continue.

Step 3 - check the payment details and pers particulars.

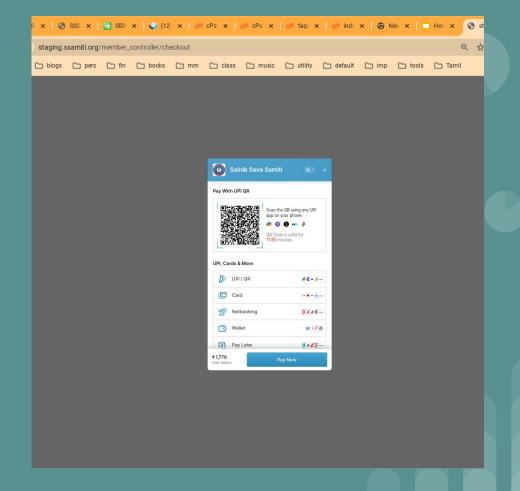
- 1. Personal particulars are displayed.
- 2. It does not matter if there is some error in postal address as nothing is sent by post
- 3. Offline payment is not desirable.



Click on 'pay online' to continue.

Step 4 - Payment Gateway

- 1. You are redirected to a payment gateway.
- 2. From here on, it is like payment in any e-commerce site.



Click on 'pay now' to continue.

Step 5 - Check Receipt

- Your receipt is displayed.
- Receipt can also be downloaded from my -Account
 – payment history Anytime.
- 3. Don't panic if you don't see the receipt. Just mail to accounts@ssamiti.org with cc to support@ssamiti.org

We are done!

